


Our Interior Northwestern Spruce Paneling is created using mill-direct Engelmann Spruce and a proprietary non-toxic wood treatment process, resulting in a timeless finish designed to mimic actual reclaimed barnwood.

Hewn's Interior Northwestern Spruce Paneling is sold as solid 11/16" boards with multiple milling and width options available, and custom thicknesses available upon request. In addition to our catalog colors, we can also match and formulate custom colors to meet the individual needs of our clients.



Technical Specifications

Species: Engelmann Spruce Grade: #2 Grade

Moisture Content: Kiln Dried - Average 10-12% Janka Hardness: 480

Class Rating: B (ASTM E 84) Flame Spread Index: 40 (ASTM E 84)

V.O.C. Content: 15.59 g/L* Smoke Developed Index: 140 (ASTM E 84)

Nominal Widths: 1×4 Thickness: 11/16"

1×6 Finish: Renner Hydro Oil Sealer

1×8

(See profiles for net face size)



Colors

Hewn offers a variety of color options for our Interior Northwestern Spruce Paneling products. In addition to our base colors, Hewn's color technicians can color-match any of our products to an existing sample, or any material inspiration.





Colors

(continued)









Saddle

Trillium White

Weathered Grey

White Wash

Texture

Hewn's Interior Northwestern Spruce Paneling is available in multiple texture options. We can add further distressing upon request, and customize the texture to fit your specific needs. We also offer smoother and more modern textures upon request.





Our Standard texture features a brushed, raised-grain surface that highlights the natural texture and tactile variance of the wood.



Distressed

Our Distressed texture features a brushed, raised-grain surface, along with cracks and nail holes to complement the character of the wood.

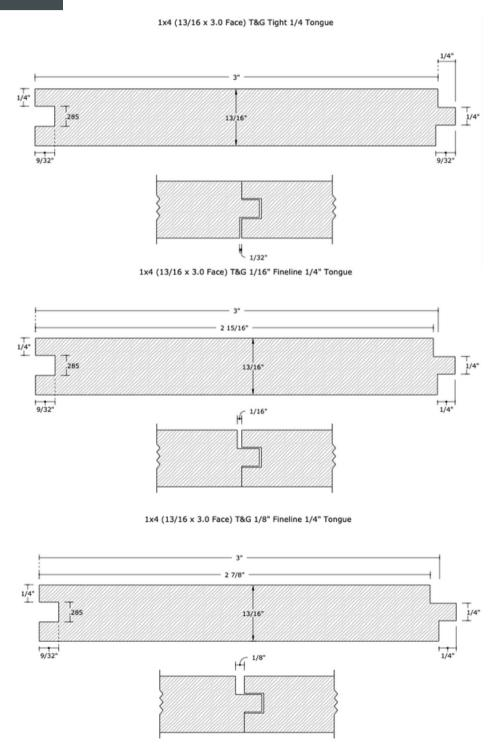
Milling Profiles

Hewn's Interior Northwestern Spruce Paneling is available in a variety of milling profiles, designed to fit the individual needs of your project. Our most common milling profiles, listed within this document, assume our standard thickness of 11/16". Our Interior Northwestern Spruce Paneling is milled to your requested specifications in-house, allowing for the highest level of oversight throughout the entire production process.



Milling Profiles

(continued)

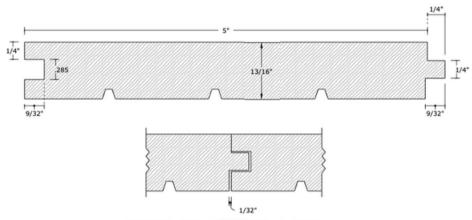




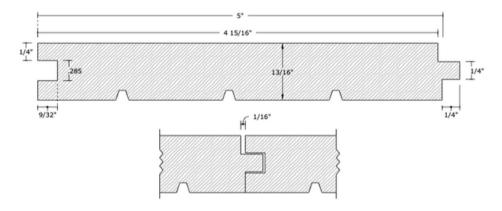
Milling Profiles

(continued)

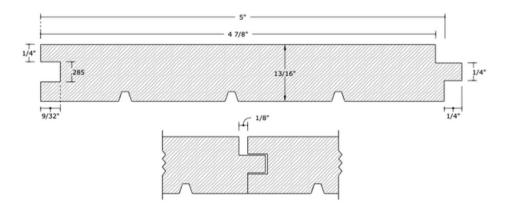
1x6 (13/16 x 5.0 Face) T&G Tight 1/4 Tongue



1x6 (13/16 x 5.0 Face) T&G 1/16" Fineline 1/4" Tongue



1x6 (13/16 x 5.0 Face) T&G 1/8" Fineline 1/4" Tongue

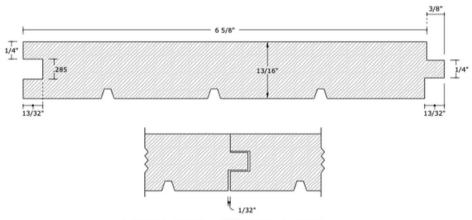




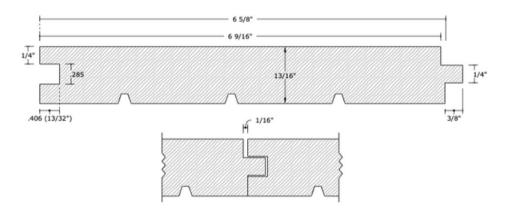
Milling Profiles

(continued)

1x8 (13/16 x 6 5/8" Face) T&G Tight 3/8 Tongue



1x8 (13/16 x 6 5/8 Face) T&G 1/16" Fineline 3/8" Tongue



1x8 (13/16 x 6 5/8 Face) T&G 1/8" Fineline 3/8" Tongue

